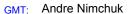


MONTHLY MEMBERSHIP PROGRESS REPORT

District 37 O

Results as of: 3/31/2014

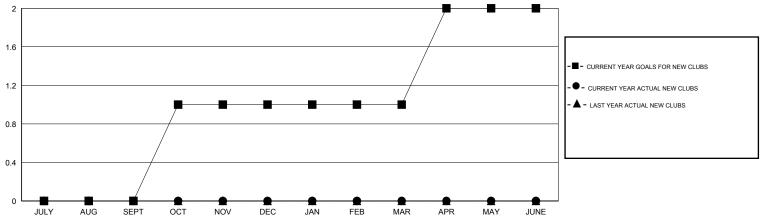


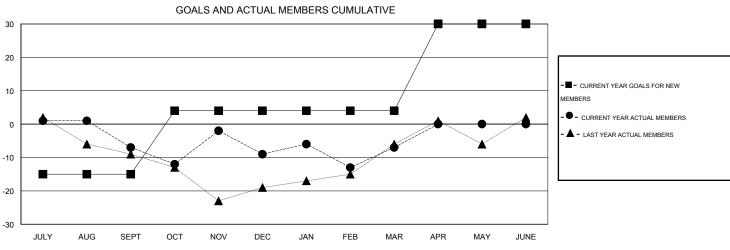
LOCATION ALBERTA

 $\mathsf{GMT}\;\mathsf{CA}\;2$

Clubs					Members				
RESULTS FOR 2013-2014					RESULTS FOR 2013-2014				
QUARTER	NEW CLUB GOAL	ACTUAL NEW CLUBS	ACTUAL DROPPED CLUBS	ACTUAL NET GAIN/ LOSS	QUARTER	NEW MEMBER GOAL	ACTUAL TOTAL MEMBERS ADDED	ACTUAL DROPPED MEMBERS	ACTUAL NET GAIN/ LOSS
JULY/AUG/SEPT OCT/NOV/DEC JAN/FEB/MAR	0 1 0	0 0 0	0 0 0	0	JULY/AUG/SEPT OCT/NOV/DEC JAN/FEB/MAR	-15 19 0	24 36 34	31 38 32	-7 -2 2
APR/MAY/JUNE	1	0	0	0	APR/MAY/JUNE	26	0	0	0

GOALS AND ACTUAL NEW CLUBS CUMULATIVE





DROPPED CLUBS: 0 DROPPED MEMBERS		34 CLUBS OF 53 ADDED 1 OR MORE NEW MEMBERS	GENDER DISTRIBUTION MALE 1,217 (79.59 FEMALE 312 (20.41%	
DECEASED CLUB CANCELLED OTHER	12 0 89	CLICK HERE FOR HEALTH ASSESSMENT DATA	FAMILY UNIT MEMBERS HEAD OF HOUSEHOLD	
TOTAL	101		NON-HEAD OF HOUSEHOLD	107